
Computer Graphics (CS 543) Lecture 1 (Part 1): Introduction to Computer Graphics

Prof Emmanuel Agu

Computer Science Dept. Worcester Polytechnic Institute (WPI)





What is Computer Graphics (CG)?

- Computer graphics: algorithms, mathematics, data structures
 that computer uses to generate PRETTY PICTURES
- Techniques (e.g. draw a cube, polygon) evolved over years
- Built into programmable libraries (OpenGL, DirectX, etc)



Computer-Generated!
Not a picture!

Photorealistic Vs Real-Time Graphics



Not this Class



 Photo-realistic: E.g ray tracing Highest quality image possible slow: may take days to render



Real Time graphics: E.g. game engine
 Milliseconds to render (30 FPS)
 Lower image quality

Uses of Computer Graphics: Entertainment



• Entertainment: games



Courtesy: Super Mario Galaxy 2

Movies



Courtesy: Spiderman

Uses of Computer Graphics



- Image processing:
 - alter images, remove noise, super-impose images



Original Image



Sobel Filter

Uses of Computer Graphics

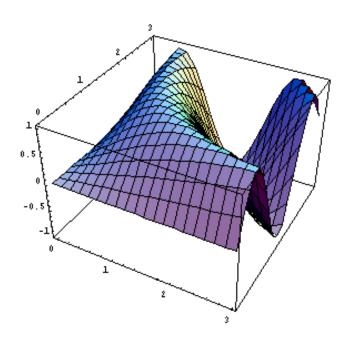


Simulators



Courtesy: Evans and Sutherland

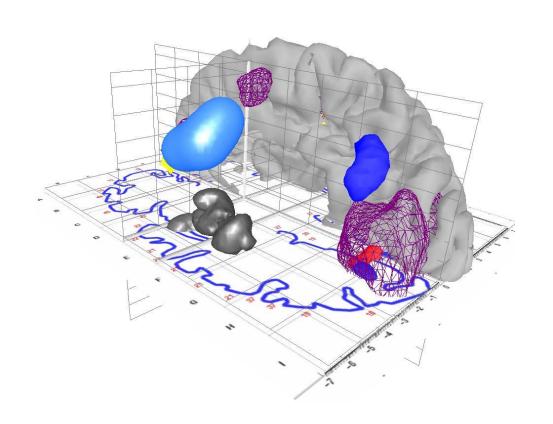
Display math functions E.g matlab





Uses of Computer Graphics

• Scientific analysis and visualization:

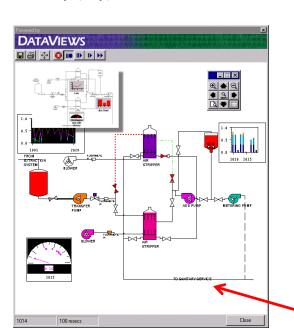


Courtesy:

Human Brain Project, Denmark

2D Vs. 3D

- 2-Dimensional (2D)
 - Flat
 - Objects no notion of distance from viewer
 - Only (x,y) color values on screen



- 3-Dimensional (3D)
 - Objects have distances from viewer
 - (x,y,z) values on screen

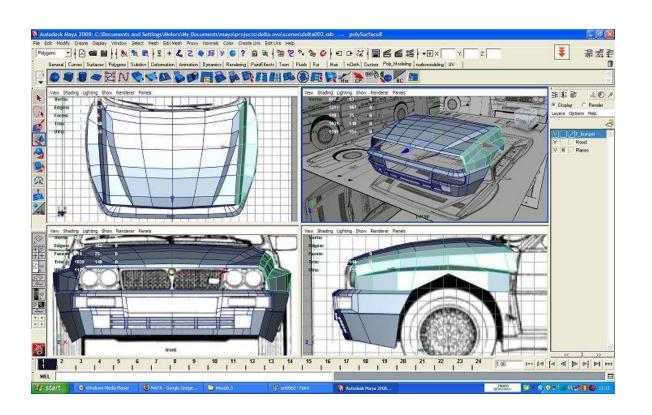


- This class covers both 2D & 3D!
- Also interaction: Clicking, dragging



About This Course

- Computer Graphics has many aspects
 - Computer Scientists create/program graphics tools (e.g. Maya, photoshop)
 - Artists use CG tools/packages to create pretty pictures
- Most hobbyists follow artist path. Not much math! E.g. use blender

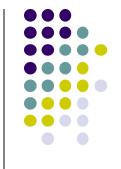






About This Course

- This Course: Computer Graphics for computer scientists!!!
- Teaches concepts, uses OpenGL as concrete example
- Course is NOT
 - just about programming OpenGL
 - a comprehensive course in OpenGL. (Only parts of OpenGL covered)
 - about using packages like Maya, Photoshop




About This Course


- Class is concerned with:
 - How to program computer graphics
 - Underlying mathematics, data structures, algorithms
- This course is a lot of work. Requires:
 - C/C++, shader programming
 - Lots of math, linear algebra, matrices
- We will combine:
 - Programmer's view: Program OpenGL APIs
 - Under the hood: Learn OpenGL internals (graphics algorithms, math, implementation)

Course Text

- Interactive Computer Graphics: A Top-Down Approach with Shader-based OpenGL by Angel and Shreiner (6th edition), 2012
- Buy 6th edition (pure OpenGL)

...... NOT 7th edition (WebGL)!!!





Supplementary books available through the WPI library. How?

Syllabus Summary

- 3 Exams (50%), 5 Projects (50%)
- Projects:
 - Develop OpenGL/GLSL code on any platform, must port to Zoolab machine
 - May discuss projects but turn in individual projects
- Class website: http://web.cs.wpi.edu/~emmanuel/courses/cs543/s18/
- Cheating: Immediate 'F' in the course
 - Note: Using past projects on Internet, gitHub, bitBucket is cheating!
- Advice:
 - Come to class
 - Read the text
 - Understand concepts before coding

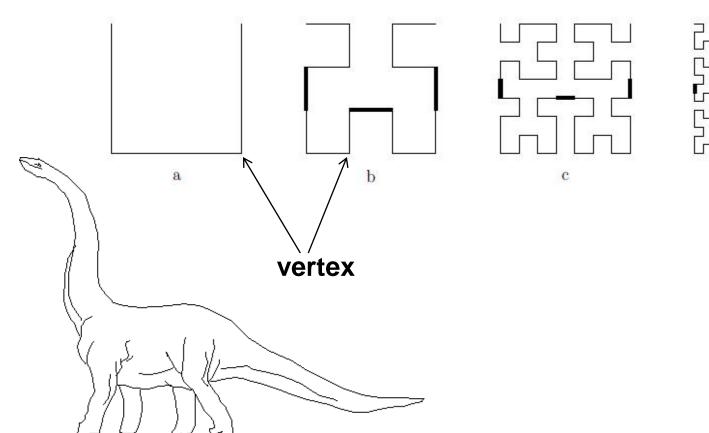
Elements of 2D Graphics

- Polylines
- Text
- Filled regions
- Raster images (pictures)





- Polyline: vertices (corners) connected by straight lines
- Attributes: line thickness, color, etc





Text

- Text attributes: Font, color, size, spacing, and orientation
- Devices have:
 - text mode
 - graphics mode.
- Graphics mode: Text is drawn
- Text mode: Text produced by character generator, not drawn

Big Text

Little Text

Shadow Text

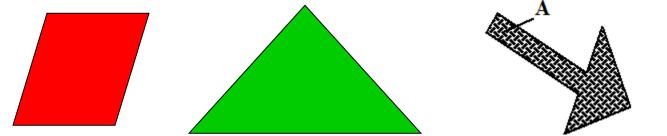
txst bstrotaid

Rotated TextOutlined text


SMALLCAPS

Filled Regions

- Filled region: shape filled with a color or pattern
- E.g: polygons

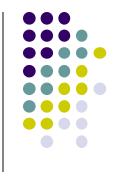






Polygons Filled with Pattern

Raster Images



 Raster image (picture): 2D matrix of pixels (picture elements), in different colors or grayscale.



Grayscale Image



Color Image



Computer Graphics Libraries

- Functions to draw line, circle, image, etc
- Previously device-dependent
 - Different OS => different graphics library
 - Tedious! Difficult to port (e.g. move program Windows to Linux)
 - Error Prone
- Now cross-platform, device-independent libraries
 - APIs: OpenGL, DirectX
 - Working OpenGL program few changes to move from Windows to Linux, etc

Graphics Processing Unit (GPU)

- OpenGL implemented on GPU chip/hardware => FAST!!
- Programmable: as shaders
- GPU located either on
 - PC motherboard (Intel) or
 - Separate graphics card (Nvidia or ATI)

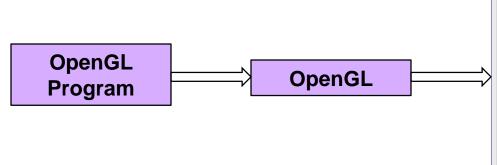


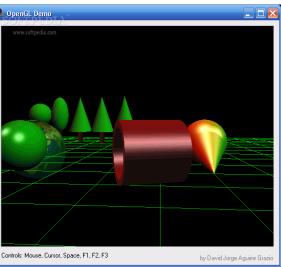






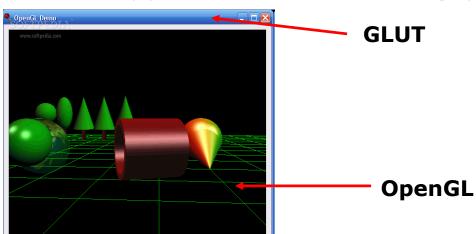
- OpenGL's function is Rendering (drawing)
- Rendering? Convert geometric/mathematical object descriptions into images
- OpenGL can render (draw):
 - 2D and 3D
 - Geometric primitives (lines, dots, etc)
 - Bitmap images (pictures, .bmp, .jpg, etc)





GL Utility Toolkit (GLUT)

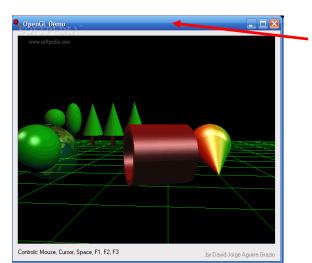
- OpenGL does NOT manage drawing window
- OpenGL
 - Window system independent
 - Concerned only with drawing (2D, 3D, images, etc)
 - No window management (create, resize, etc), very portable
- GLUT:
 - Minimal window management
 - Runs on different windowing systems (e.g. Windows, Linux)
 - Program that uses GLUT easily ported between windowing systems.





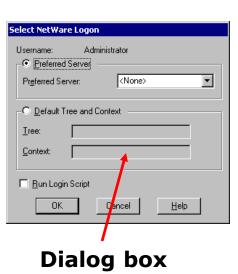
GL Utility Toolkit (GLUT)

- No bells and whistles
 - No sliders, dialog boxes, elaborate menus, etc
- To add bells and whistles, use system's API (or GLUI):
 - X window system
 - Apple: AGL
 - Microsoft :WGL, etc



GLUT (minimal)







OpenGL Basics: Portability

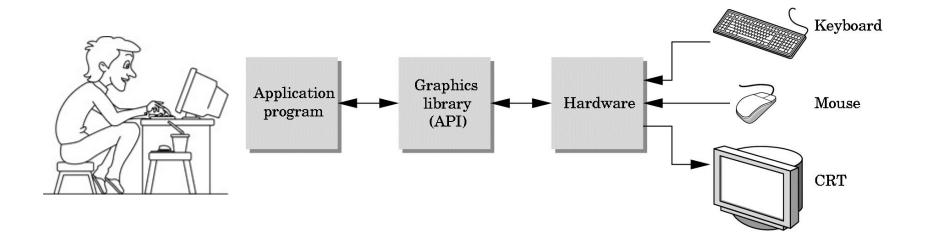


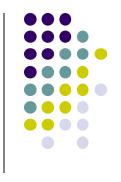
- OpenGL programs behave same on different devices, OS
- Maximal portability
 - Display device independent (Monitor type, etc)
 - OS independent (Unix, Windows, etc)
 - Window system independent based (Windows, X, etc)
- E.g. If student writes OpenGL code on Apple Mac at home, it runs on Zoolab Windows machines

OpenGL Programming Interface

- Programmer view of OpenGL
 - Application Programmer Interface (API)
 - Writes OpenGL application programs. E.g.

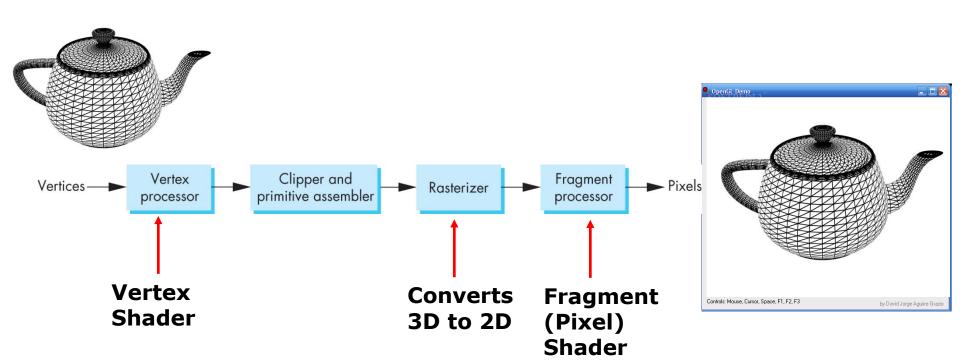
```
glDrawArrays(GL_LINE_LOOP, 0, N);
glFlush();
```





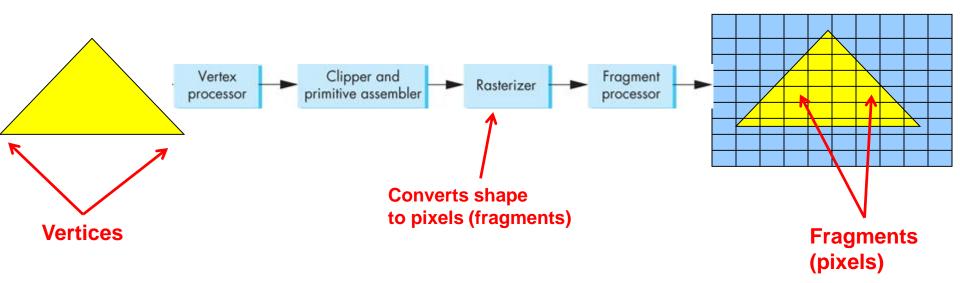
Simplified OpenGL Pipeline

- Vertices input, sequence of rendering steps (vertex processor, clipper, rasterizer, fragment processor) image rendered
- This class: learn graphics rendering steps, algorithms, their order



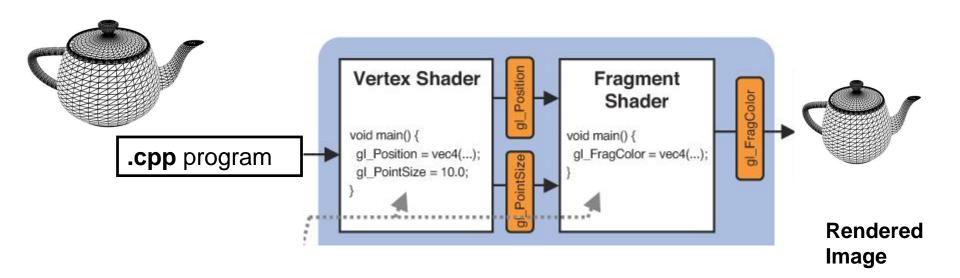
Vertex Vs Fragment

- To draw a shape, OpenGL colors a corresponding group of pixels (fragments) called rasterization
 - E.g yellow triangle converted to group of pixels to be colored yellow
- Vertex shader code manipulates vertices of shapes
- Fragment shader code manipulates pixels



OpenGL Program?

- Usually has 3 files:
 - .cpp file: containing OpenGL code, main() function
 - Does initialization, generates/loads geometry to be drawn
 - Vertex shader: manipulates vertices (e.g. move vertices)
 - Fragment shader: manipulates pixels/fragments (e.g change color)

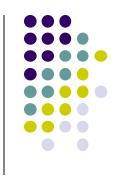




Framebuffer

- Dedicated memory location:
 - Draw into framebuffer => shows up on screen
 - Located either on CPU (software) or GPU (hardware)

References



- Angel and Shreiner, Interactive Computer Graphics (6th edition), Chapter 1
- Hill and Kelley, Computer Graphics using OpenGL (3rd edition),
 Chapter 1