Computer Graphics (CS 543) Lecture 8a: Physically-Based Lighting Models

Prof Emmanuel Agu

Computer Science Dept. Worcester Polytechnic Institute (WPI)



BRDF Evolution

- BRDFs have evolved historically
- 1970's: Empirical models
 - Phong's illumination model
- 1980s:
 - Physically based models
 - Microfacet models (e.g. Cook Torrance model)
- 1990's
 - Physically-based appearance models of specific effects (materials, weathering, dust, etc)
- Early 2000's
 - Measurement & acquisition of static materials/lights (wood, translucence, etc)
- Late 2000's
 - Measurement & acquisition of time-varying BRDFs (ripening, etc)

Physically-Based Lighting Models

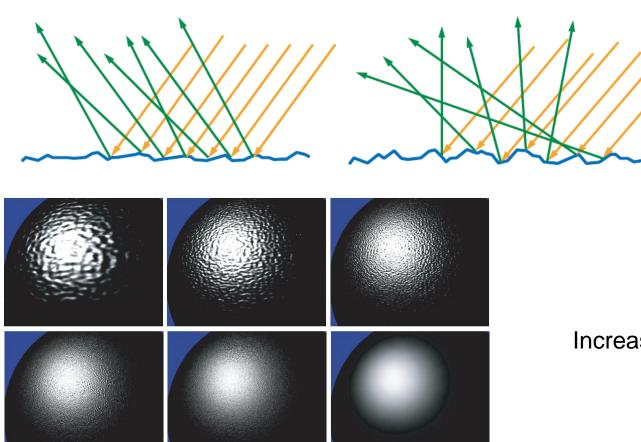


- Phong model produces pretty pictures
- Cons: empirical (fudged?) ($cos^{\alpha}\phi$), plastic look
- Shaders can implement better lighting/shading models
- Big trend towards Physically-based lighting models
- Physically-based?
 - Based on physics of how light interacts with actual surface
 - Apply Optics/Physics theories
- Classic: Cook-Torrance shading model (TOGS 1982)





Rougher surfaces bounce light all over the place




Increasing roughness





- Isotropic: light bounced equally in all directions
- Anisotropic:
 - Surface has grooves with directions. E.g. Brushed steel
 - Light bounced differently along vs across the grain.







Isotropic

Anisotropic (brushed steel)

Cook-Torrance Shading Model




- Same ambient and diffuse terms as Phong
- New, better specular component than $(\cos^{\alpha}\phi)$,

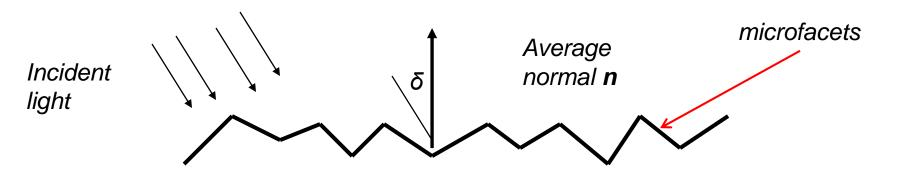
$$\cos^{\alpha} \phi \to \frac{F(\phi, \eta)DG}{(\mathbf{n} \cdot \mathbf{v})}$$

- Where
 - D Distribution term
 - G Geometric term
 - F Fresnel term

Distribution Term, D



Idea: surfaces consist of small V-shaped microfacets (grooves)

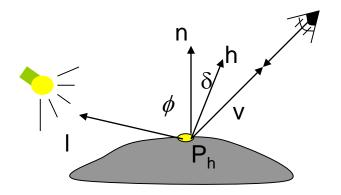


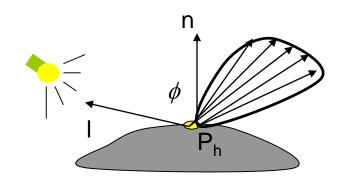
- Many grooves at each surface point
- Grooves facing a direction contribute
- D(δ) term: what fraction of grooves facing each angle δ
- E.g. half of grooves at hit point face 30 degrees, etc

Cook-Torrance Shading Model



- Define angle δ as deviation of **h** from surface normal
- Only microfacets with pointing along halfway vector, $\mathbf{h} = \mathbf{s} + \mathbf{v}$, contributes





- Can use old Phong cosine ($cos^n \phi$), as D
- Use Beckmann distribution instead

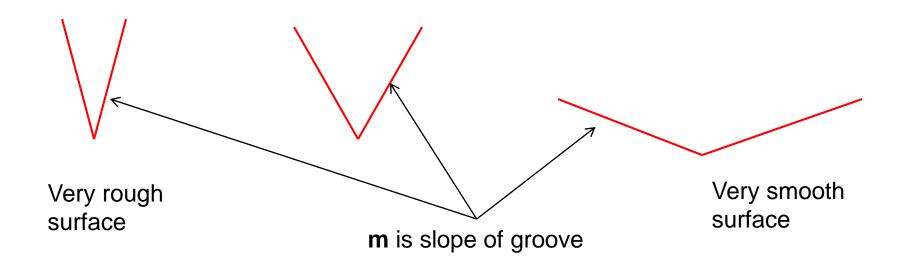
$$D(\delta) = \frac{1}{4\mathbf{m}^2 \cos^4(\delta)} e^{-\left(\frac{\tan(\delta)}{\mathbf{m}}\right)^2}$$

m expresses roughness of surface. How?

Cook-Torrance Shading Model



- m is Root-mean-square (RMS) of slope of V-groove
- m = 0.2 for nearly smooth
- m = 0.6 for very rough



Self-Shadowing (G Term)



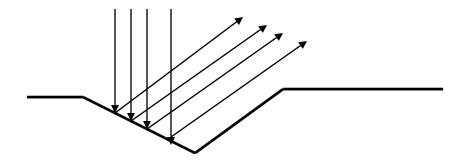
Some grooves on extremely rough surface may block other grooves






Geometric Term, G

- Surface may be so rough that interior of grooves is blocked from light by edges
- Self blocking known as shadowing or masking
- Geometric term G accounts for this
- Break G into 3 cases:
- G, case a: No self-shadowing (light in-out unobstructed)

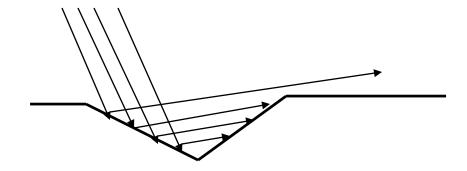


Mathematically, G = 1





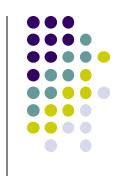
 G_m, case b: No blocking on entry, blocking of exitting light (masking)



Mathematically,

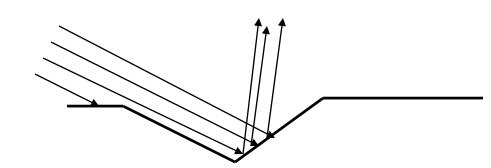
$$G_m = \frac{2(\mathbf{n} \cdot \mathbf{h})(\mathbf{n} \cdot \mathbf{s})}{\mathbf{h} \cdot \mathbf{s}}$$

Geometric Term, G



- G_s, case c: blocking of incident light, no blocking of exitting light (shadowing)
- Mathematically,

$$G_s = \frac{2(\mathbf{n} \cdot \mathbf{h})(\mathbf{n} \cdot \mathbf{v})}{\mathbf{h} \cdot \mathbf{s}}$$



G term is minimum of 3 cases, hence

$$G = (1, G_m, G_s)$$

Fresnel Term, F



$$spec = \frac{F(\phi, \eta)DG}{(\mathbf{n} \cdot \mathbf{v})}$$

- Microfacets not perfect mirrors
- F term, $F(\phi, \eta)$ gives fraction of incident light reflected


$$F = \frac{1}{2} \frac{(g-c)^2}{(g+c)^2} \left\{ 1 + \left(\frac{c(g+c)-1}{c(g-c)-1} \right)^2 \right\}$$

F is function of material and incident angle

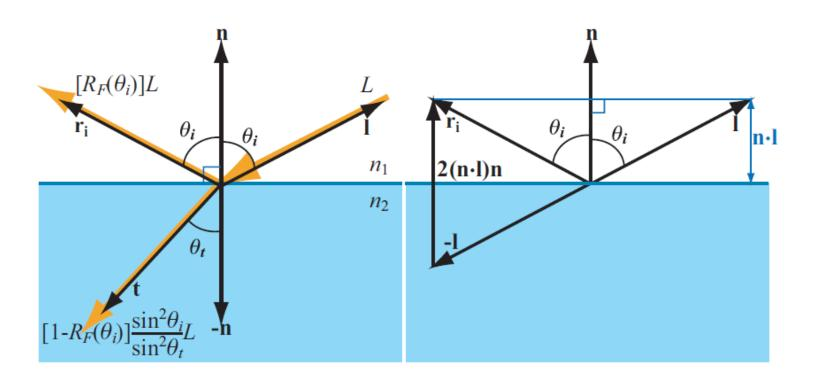
- where $c = cos(\phi) = n.s$ and $g^2 = \eta^{2+}c^2 + 1$
- ullet ϕ is incident angle, η is refractive index of material



Fresnel Reflectance



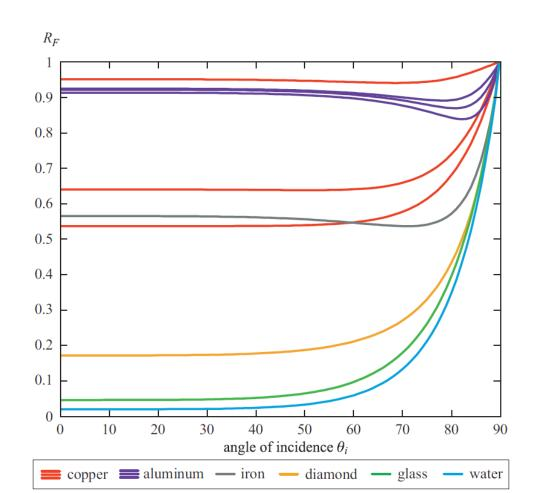
 Equation that determines what fraction of incident light is reflected (and what fraction is transmitted)



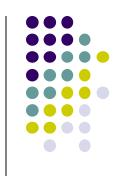




Depends on angle of incidence and material








 Usually, physics table for each material's fresnal reflectance at zero degrees of incidence

Material	Fresnel Value (R,G,B)
Water	0.02, 0.02, 0.02
Plastic	0.05, 0.05, 0.05
Glass	0.08, 0.08, 0.08
Diamond	0.17, 0.17, 0.17
Copper	0.95, 0.64, 0.54
Aluminum	0.91, 0.92, 0.92

Schlick approximation to get arbitrary F

$$F(\theta) = F(0) + (1 - F(0))(1 - \cos \theta)^5$$

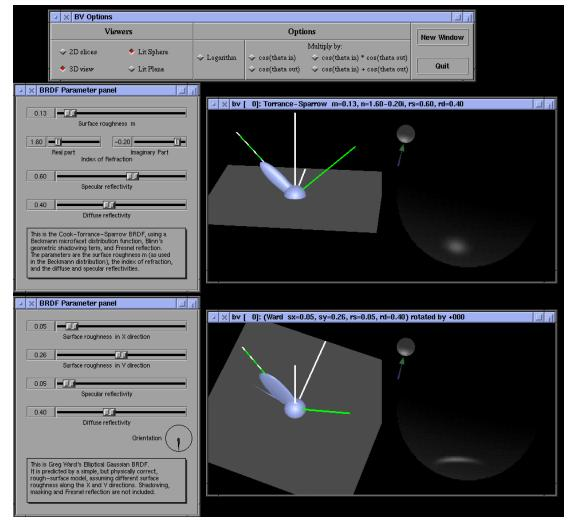




- Oren-Nayar Diffuse term changed not specular
- Aishikhminn-Shirley Grooves not v-shaped. Other Shapes
- Microfacet generator (Design your own microfacet)

BV BRDF Viewer

BRDF viewer (View distribution of light bounce)







Crysis skin <u>demo</u>



Marble



Human Skin



More Examples...






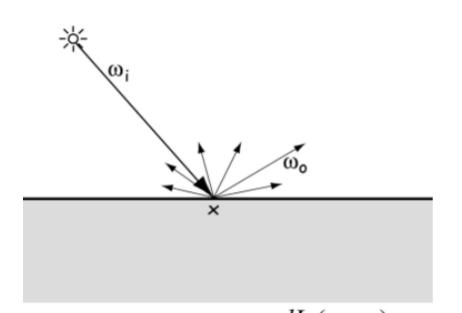


Leaves Hair

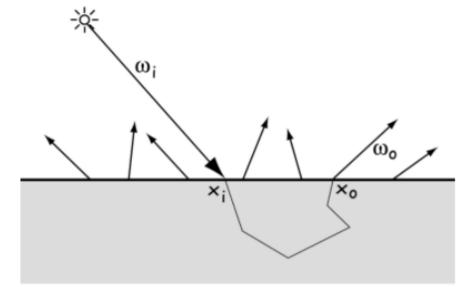
Milk



Subsurface Scattering



$$f_r(x, \omega_i, \omega_o) \equiv \frac{dL_r(x, \omega_o)}{dE_i(x, \omega_i)}$$



$$S(x_i, \omega_i; x_o, \omega_o) \equiv \frac{dL_r(x_o, \omega_o)}{d\Phi_i(x_i, \omega_i)}$$

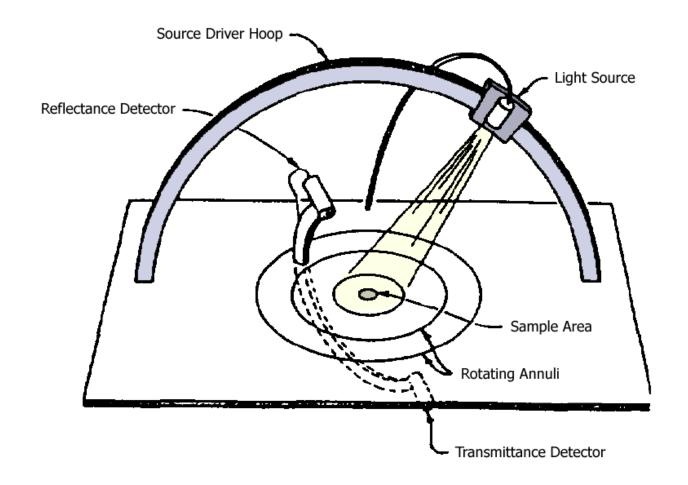
Reflection Subsurface Scattering

BRDF Evolution

- BRDFs have evolved historically
- 1970's: Empirical models
 - Phong's illumination model
- 1980s:
 - Physically based models
 - Microfacet models (e.g. Cook Torrance model)
- 1990's
 - Physically-based appearance models of specific effects (materials, weathering, dust, etc)
- Early 2000's
 - Measurement & acquisition of static materials/lights (wood, translucence, etc)
- Late 2000's
 - Measurement & acquisition of time-varying BRDFs (ripening, etc)







Murray-Coleman and Smith Gonioreflectometer. (Copied and Modified from [Ward92]).

Measured BRDF Samples



Mitsubishi Electric Research Lab (MERL)

http://www.merl.com/brdf/

- Wojciech Matusik
- MIT PhD Thesis
- 100 Samples




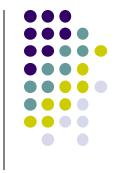
BRDF Evolution

- BRDFs have evolved historically
- 1970's: Empirical models
 - Phong's illumination model
- 1980s:
 - Physically based models
 - Microfacet models (e.g. Cook Torrance model)
- 1990's
 - Physically-based appearance models of specific effects (materials, weathering, dust, etc)
- Early 2000's
 - Measurement & acquisition of static materials/lights (wood, translucence, etc)
- Late 2000's
 - Measurement & acquisition of time-varying BRDFs (ripening, etc)

Time-varying BRDF

- BRDF: How different materials reflect light
- Time varying?: how reflectance changes over time





References

- Interactive Computer Graphics (6th edition), Angel and Shreiner
- Computer Graphics using OpenGL (3rd edition), Hill and Kelley