

The Mote Revolution:

Low Power Wireless Sensor Network Devices

University of California, Berkeley

Joseph Polastre Robert Szewczyk Cory Sharp David Culler

> "The Mote Revolution: Low Power Wireless Sensor Network Devices" Hot Chips 2004 : Aug 22-24, 2004

Only a relevant subset of slides





Outline

- Trends and Applications
- Mote History and Evolution
- Design Principles
- Telos

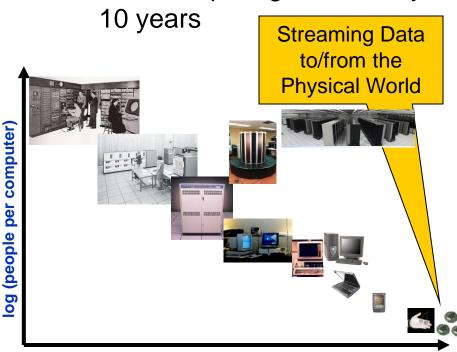


Faster, Smaller, Numerous

- Moore's Law
 - "Stuff" (transistors, etc)doubling every 1-2 years

Bell's Law

New computing class every



year



- - **Integrated Biology**
 - Structural Monitoring

Disconnection & Lifetime Environmental Monitoring
 Habitat Monitoring
 Into: Low Latency

Interactive and Control

- Pursuer-Evader
- Intrusion Detection
- **Automation**







Open Experimental Platform

Services

Networking

TinyOS

WeC 99 "Smart Rock"

Rene 11/00



Small microcontroller 8 kB code 512 B data

Simple, low-power radio 10 kbps ASK

EEPROM (32 KB)

Simple sensors



Dot 9/01

Demonstrate scale

Designed for experimentation

-sensor boards

-power boards

Mica 1/02



NEST open exp. Platform 128 kB code, 4 kB data 40kbps OOK/ASK radio 512 kB Flash

Telos 4/04 Robust **Low Power** 250kbps Easy to use



Mica2 12/02 38.4kbps radio **FSK**

Spec 6/03 "Mote on a chip"



Commercial Off The Shelf Components (COTS) "The Mote Revolution: Low Power Wireless Sensor Network Devices" Hot Chips 2004: Aug 22-24, 2004

Mote Evolution

Integrated Sensors

	. v O i O					* *		
Mote Type	WeC	René	René 2	Dot	Mica	Mica2Dot	Mica 2	Telos
Year	1998	1999	2000	2000	2001	2002	2002	2004
Microcontroller								
Type	AT90LS8535		ATmega163		ATmega128			TI MSP430
Program memory (KB)	8		16		128			60
RAM (KB)	0.5		1		4			2
Active Power (mW)	15		15		8		33	3
Sleep Power (µW)	45		45		75		75	6
Wakeup Time (μs)	1000		36		180		180	6
Nonvolatile storage								
Chip	24LC256				AT45DB041B			ST M24M01S
Connection type	$ m I^2C$				SPI			I ² C
Size (KB)	32				512			128
Communication								
Radio	TR1000				TR1000	CC1000		CC2420
Data rate (kbps)	10				40	3	8.4	250
Modulation type	OOK				ASK	FSK		O-QPSK
Receive Power (mW)	9				12	29		38
Transmit Power at 0dBm (mW)	36				36 42		35	
Power Consumption								
Minimum Operation (V)	2.7		2.7		2.7			1.8
Total Active Power (mW)	24				27	44	89	41
Programming and Sensor Interface	ce							
Expansion	none	51-pin	51-pin	none	51-pin	19-pin	51-pin	10-pin
Communication	IEEE 1284 (programming) and RS232 (requires additional hardware)							USB

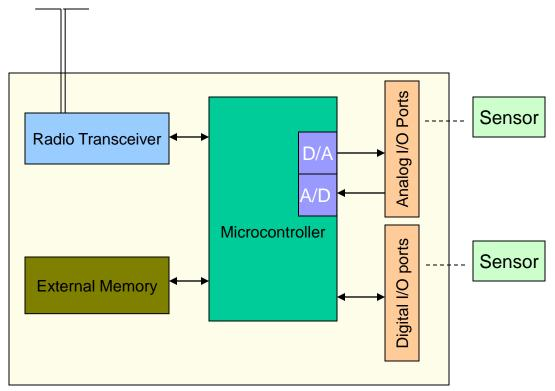
"The Mote Revolution: Low Power Wireless Sensor Network Devices"
Hot Chips 2004 : Aug 22-24, 2004

yes

no



Mote



- A very low cost low power computer
- Monitors one or more sensors
- A Radio Link to the outside world
- Are the building blocks of Wireless Sensor Networks (WSN)

Nuwan Gajaweera Presentation





Low Power Operation

- Efficient Hardware
 - □ Integration and Isolation
 - Complementary functionality (DMA, USART, etc)
 - Selectable Power States (Off, Sleep, Standby)
 - Operate at low voltages and low current
 - Run to cut-off voltage of power source
- Efficient Software
 - □ Fine grained control of hardware
 - Utilize wireless broadcast medium
 - Aggregate

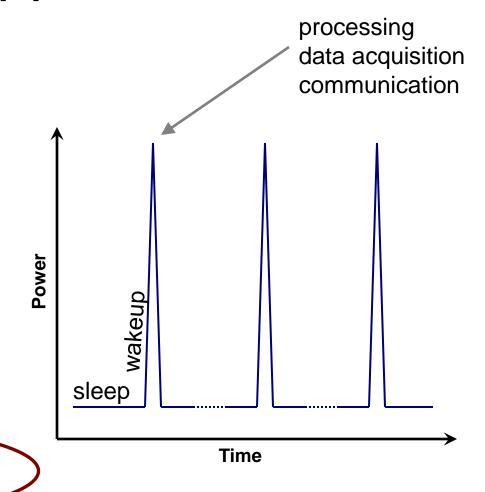






Typical WSN Application

- Periodic
 - Data Collection
 - Network Maintenance
 - □ Majority of operation
- Triggered Events
 - Detection/Notification
 - Infrequently occurs
 - But... must be reported quickly and reliably
- Long Lifetime
 - Months to Years without changing batteries
 - Power management is the key to WSN success







Design Principles

- Key to Low Duty Cycle Operation:
 - □ Sleep majority of the time
 - Wakeup quickly start processing
 - Active minimize work & return to sleep





Sleep

- Majority of time, node is asleep
 - □ >99%
- Minimize sleep current through
 - Isolating and shutting down individual circuits
 - Using low power hardware
 - Need RAM retention
- Run auxiliary hardware components from low speed oscillators (typically 32kHz)
 - □ Perform ADC conversions, DMA transfers, and bus operations while microcontroller core is stopped



Telos Platform

- A new platform for low power research
 - Monitoring applications:
 - Environmental
 - Building
 - Tracking
- Long lifetime, low power, low cost
- Built from application experiences and low duty cycle design principles
- Robustness
 - Integrated antenna
 - Integrated sensors
 - Soldered connections

- Standards Based
 - IEEE 802.15.4
 - USB
- IEEE 802.15.4 **ZigBee**
 - CC2420 radio
 - Frame-based
 - 250kbps
 - 2.4GHz ISM band
- TI MSP430
 - Ultra low power
 - 1.6μA sleep
 - 460μA active
 - 1.8V operation

Open embedded platform with open source tools, operating system (TinyOS), and designs.







Minimize Power Consumption

- Compare to MicaZ: a Mica2 mote with AVR mcu and 802.15.4 radio
- Sleep
 - Majority of the time
 - Telos: 2.4μA
 - MicaZ: 30μA
- Wakeup
 - As quickly as possible to process and return to sleep
 - □ Telos: 290ns typical, 6µs max
 - MicaZ: 60μs max internal oscillator, 4ms external
- Active
 - Get your work done and get back to sleep
 - Telos: 4-8MHz 16-bit
 - ☐ MicaZ: 8MHz 8-bit

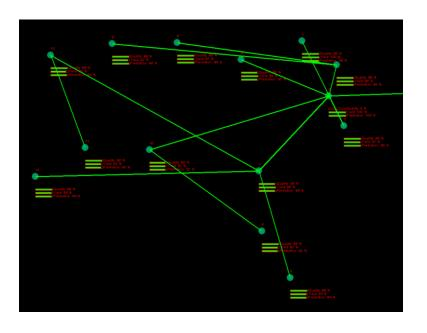




CC2420 Radio

IEEE 802.15.4 Compliant

- CC2420
 - □ Fast data rate, robust signal
 - 250kbps : 2Mchip/s : DSSS
 - 2.4GHz : Offset QPSK : 5MHz
 - 16 channels in 802.15.4
 - -94dBm sensitivity
 - Low Voltage Operation
 - 1.8V minimum supply
 - Software Assistance for Low Power Microcontrollers
 - 128byte TX/RX buffers for full packet support
 - Automatic address decoding and automatic acknowledgements
 - Hardware encryption/authentication
 - Link quality indicator (assist software link estimation)
 - samples error rate of first 8 chips of packet (8 chips/bit)









Power Calculation Comparison

Design for low power

- Mica2 (AVR)
 - □ 0.2 ms wakeup
 - 30 μW sleep
 - 33 mW active
 - 21 mW radio
 - □ 19 kbps
 - 2.5V min
 - 2/3 of AA capacity

- MicaZ (AVR)
 - 0.2 ms wakeup
 - 30 μW sleep
 - □ 33 mW active
 - 45 mW radio
 - □ 250 kbps
 - □ 2.5V min
 - 2/3 of AA capacity

- Telos (TI MSP)
 - □ 0.006 ms wakeup
 - 2 μW sleep
 - 3 mW active
 - 45 mW radio
 - 250 kbps
 - □ 1.8V min
 - 8/8 of AA capacity

Supporting mesh networking with a pair of AA batteries reporting data once every 3 minutes using synchronization (<1% duty cycle)

453 days

328 days

945 days



Sensors

- Integrated Sensors
 - Sensirion SHT11
 - Humidity (3.5%)
 - Temperature (0.5°C)
 - Digital sensor
 - Hamamatsu S1087
 - Photosynthetically active light
 - Silicon diode
 - Hamamatsu S1337-BQ
 - Total solar light
 - Silicon diode



- Expansion
 - 6 ADC channels
 - 4 digital I/O
 - Existing sensor boards
 - Magnetometer
 - Ultrasound
 - Accelerometer
 - 4 PIR sensors
 - Microphone
 - Buzzer



"The Mote Revolution: Low Power Wireless Sensor Network Devices'
Hot Chips 2004 : Aug 22-24, 2004